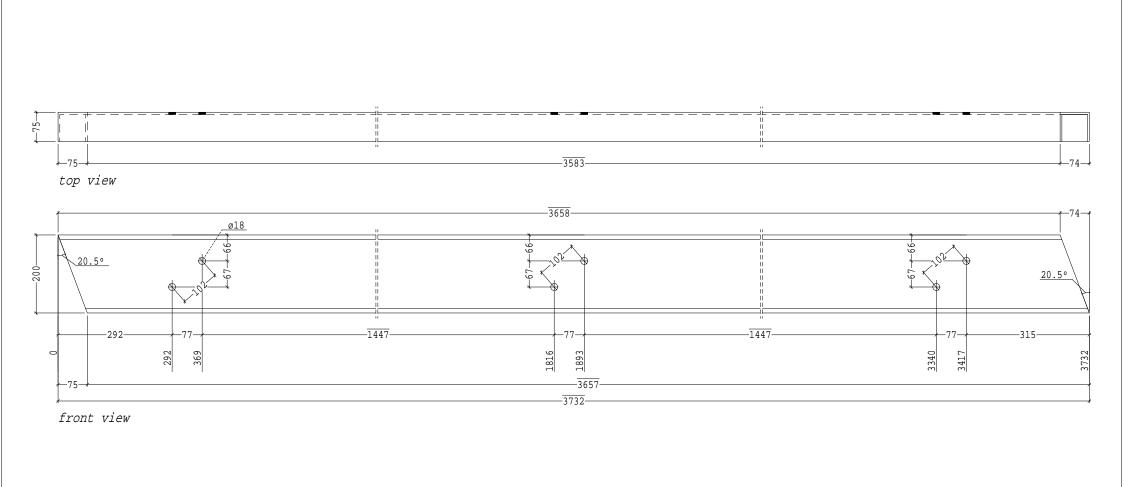
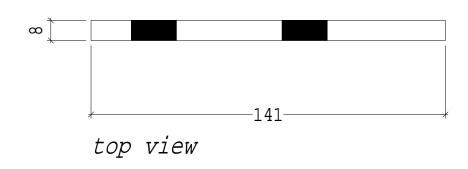
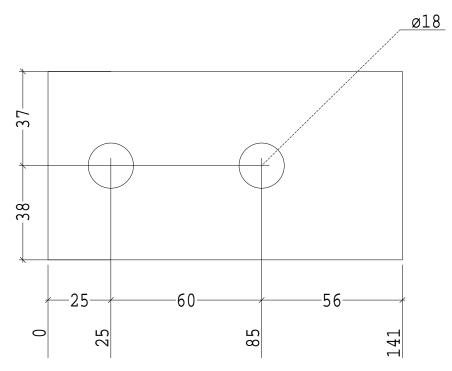


File : F01F_1033



	Mark Description Qty Profile Length Grade Unit Weight							
	F_3047 STAIR 1 200PFC 3732 300+ 85.47 kg							
	Main mark locations							
	1 * 1 ASSEMBLY A3_404							
GENERAL NOTES 1. ALL DIMENSIONS ARE IN mm. U.N.O. EDC Clent: LIFESE ENGINEERING Ph. 02 4292 6310.	DRAWN DATE CLIENT: LIFESE ENGINEERING							
2. FLAME CUT SIGNANCE TO BE UNIFORM & CLARK REFORE MELDING 3. ALL FILLEY WELLOW 56 6m CONTINUOUS U.M.O. AUBURN NSW 2144 mail@edc-drafting	10 (EDC) Fax. 02 9251 6787 CHKD DATE PROJECT: 101. CON May add-drafting com 102. CHKD DATE DDC JUNE 2005 TITLE: HARTLEY QUARRY CONVEYOR C1							
5. ALL ASSEMBLIES TO BE CLEARLY MARKED. Ph. (02) 9748 0444 enterprise	e drafting company treet Newcastle NSW 2300 AS ABOVE							
7. FOR SURFACE TREATMENT REFER TO PAINT SPECIFICATIONS DO NOT SCALE THIS DRAWING IS 6	CAD FILE No. F03F 2047 DRAWING No.							
O ISSUED FOR APPROVAL 4 THEN FOR CONSTRUCTION P. BULLACVISTI 29.06.2005 XX NITH AS 4100 & AS 1554 PART 1 CMT. SP FOR F.P.B.N. PROJECTION	PERPISES DRAFTING COMPANY DISCLOSED TO A THIRD PARTY LIVED A THE PROPERTY OF A THE P							
REV DETAILS OF REVISION NAME DATE Variation No. ENTERPRISE DRAFT!	TING COMPANY							
www.edc-drafting.com								





front view

BOWELD CONSTRUCTION EXE

250 BOLONG ROAD, BOMADERRY NSW 2541

Fax. 44 221 792

EDC Client:

PH. 44 216 781

DO NOT SCALE

PROJECTION

					~ 1						
		F_8175	CLEAT		123	FL8*75		141	250	0.66	kg
Main mark location											
5 * 1 ASSE		5 * 1 ASSE	EMBLY A8_204 5 * 1 ASSET		MBLY A8_20	5 8 * 1 ASSEMBLY A	A8_302	8 * 1 ASSEMBLY A8_303		7 * 1 ASSEMBLY A8	304
5 * 1 ASSF			MBLY A8_306		EMBLY A8_308		11 * 3 ASSEMBLY A8_310		11 * 1 ASSEMBLY A8_311		
11 * 1 ASS			SEMBLY A8_312 8 * 1 ASSEM		MBLY A8_31	4					
Pn. 02 4929 9310 (EDO) Pn. 02 921 6786 Fax. 02 4921 6786 www.edc-drafting.com enterprise drafting company			DRAWN N.BOZINOSKI CHKD	APR.2005	CLIENT: BOWELD CONSTRUCTIONS PTY LIMITED PROJECT: PENRITH PLAZA - PLANTROOM B						
			EDC REFERENCE DR AS AI	AWINGS	TITLE:	123 CLEAT			RKED F	8175	
163 King Street Newcastle NSW 2300 THIS DRAWING IS COMPIDENTIAL AND IS THE PROPERTY OF ENTERPRISE DRAFTING COMPANY			SCALE		CAD FILE N		DRAW	ING No.			REV.
IT MUST NOT BE DISCLOSED TO A THIRD PARTY PART COPIED AND/OR LENT WITHOUT PRIOR WRITTEN APPROVAL TO DO SO FROM ENTERPRISE DRAFTING COMPANY				EDC JOB N	°. 04100		04100-FITTING-F_817			U	

Profile

Length

Grade

Description

Qty

www.edc-drafting.com

O ISSUED FOR APPROVAL & THEN FOR CONSTRUCTION

DETAILS OF REVISION

GENERAL NOTES

TBA

NAME DATE

. ALL DIMENSIONS ARE IN mm. U.N.O.

. ALL ASSEMBLIES TO BE CLEARLY MARKED. 5. ALL MATERIAL TO BE TO A.S. 4100

. FLAME CUT SURFACES TO BE UNIFORM & CLEAN BEFORE WELDING ALL FILLET WELDS TO BE 6 mm CONTINUOUS U.N.O.

FOR SURFACE TREATMENT REFER TO PAINT SPECIFICATIONS

. ALL WORKMANSHIP & WELDING SHALL BE IN ACCORDANCE

& CAT. SP FOR FILLET WELDS. ELECTRODES TO E48XX

WITH AS 4100 & AS 1554 PART 1 CAT. SP FOR F.P.B.W.

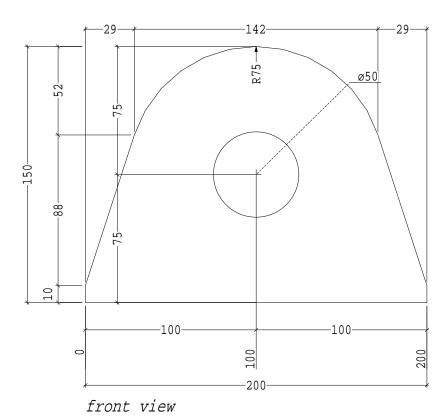
. ALL FILLETS TO BE A MINIMUM OF 11 rad. U.N.O.

File : F08F_8175

Unit Weight



top view



	Mark	rk Description		Qty	Profile	Length	Grade	Unit Weight
	F_4425	F_4425 PLATE		2	PL32*150	200	250	7.54 kg
	Main	mark lo	cations					
	2 * 1 ASSE	MBLY A4_302						
Dla	Sydney 02 9251 6786	DRAWN M.BAJOREK	AUG. 2005	CLIENT:	LIFESE ENGINEERING			
Fax.	02 9251 6787 dcgroup.com.au	CHKD EDC	DAIL 0005	PROJECT:	HARTLEY QUARRY CONVEY	YOR C2		
www.cucgroup.com.uu		DEFEDENCE DRAWNOC						

							2 * 1	SSEMBLY A4_302				
					GENERAL NOTES 1. ALL DIMENSIONS ARE IN mm. U.N.O.	LIFESE ENGINEERING	Newcastle Sydney	DRAWN DATE M.BAJOREK AUG.		LIFESE ENGINEER	ING	
					 FLAME CUT SURFACES TO BE UNIFORM & CLEAN BEFORE WELDING ALL FILLET WELDS TO BE 6 mm CONTINUOUS U.N.O. 	5 JUNCTION STREET AUBURN NSW 2144	Newcastle Ph. 02 4929 6910 Fax. 02 4929 1135 maileedcgroup.com.au Www.edcgroup.com.	CHKD DATE EDC AUG. 2	PROJECT: 005 TITLE:	TADTI EV OITADA COMIEVOD CO		
					4. ALL FILLETS TO BE A MINIMUM OF 11 rad. U.N.O. 5. ALL ASSEMBLIES TO BE CLEARLY MARKED. 6. ALL MATERIAL TO BE TO A.S. 4100	Ph. (02) 9748 0444 Fax.(02) 9648 3984	enterprise drafting compan			2 PLATE req	uired marked F_4425	
					7. FOR SURFACE TREATMENT REFER TO PAINT SPECIFICATIONS 8. ALL MORKMANSHIP & WELDING SHALL BE IN ACCORDANCE	DO NOT SCALE PROJECTION	WITE DRAWING TO CONTIDENT AND TO MUE	SCALE	CAD FILE N	o. F04F_4425	DRAWING No.	RE
0	ISSUED FOR APPROVAL & THEM FOR COMSTRUCTION	M.BAJORER	C 02.08.2005	XX		PROJECTION T	THIS DRAWING IS CONFIDENTIAL AND IS THE PROPERTY OF ENTERPRISE DRAFTING COMPANY IT MUST NOT BE DISCLOSED TO A THIRD PAR PART COPIED AND/OR LENT WITHOUT PRIOR WRITTEN APPROVAL TO DO SO FROM	Y SCALL NTS	EDC JOB N	04121	- 04121F04F_4425	0
REV	DETAILS OF REVISION	NAME	DATE	Variation No.	& CAT. SP FOR FILLET WELDS. ELECTRODES TO E48XX	·	WRITTEN APPROVAL TO DO SO FROM ENTERPRISE DRAFTING COMPANY			04121		
www	www.edc-drafting.com											

